

Beaverhead and Madison Counties Stakeholder Meeting

ZOE BARNARD

FRIDAY, MARCH 13, 2020

FRIDAY, OCTOBER 8, 2020

Format of Presentation



AMDD and Montana Medicaid Services in Beaverhead and Madison Counties



HCBS Waiver Overview



Crisis Services



Suicide and Substance Use/ Misuse Prevention



Opportunities



Role of the Addictive and Mental Disorders Division

Oversee:

- Funding for prevention and treatment, including crisis
- Agency suicide prevention

Provide facility services

- Montana State Hospital
- Montana Mental Health Nursing Care Center
- Montana Chemical Dependency Center

AMDD is part of Montana Medicaid.



What is Medicaid?

Insurance for low-income people with a complete benefit package that includes payment for substance use disorder and mental health treatment

The Medicaid benefit package includes two kinds of services:

- State plan services; and
- Waivers





Medicaid Services

- Medical
- Dental
- Hospital
- Pharmacy
- Outpatient and inpatient specialty treatment



	*
na	

Provider Type	Beaverhead	Madison
Therapist	8	3
Physician	6	4
Midlevel	8	9
Hospital	1	2
Clinic	1	2
Federally Qualified Health Center	1	
School District	2	2



Specialized Services Added to Medicaid Benefit Plan

Addition of new Medicaid Services in July 2019:

- Certified Behavioral Health Peer Support Specialists
- Substance Use Disorder: Intensive Outpatient Program

Proposed Addition of new Medicaid Services in July 2020:

- SDMI Waiver expansion
- Expansion of Program of Assertive Community Treatment



Severe and Disabling Mental Illness (SDMI)
Home and Community Based Services (HCBS) Waiver



Waiver Providers in Southwest Montana

Beaverhead	Madison
2 Assisted Living Facilities	1 Nursing Care Facility
1 Medical Supply Agency	2 Assisted Living Facilities





What is a Waiver and Why do we have one?







Increase in members served from 357 to 750 over three years



Simplified waitlist



People can move directly into the Waiver from the Montana State Hospital and Montana Mental Health Nursing Care Center



Improved incident management policies



Improved Service Package



PACT Changes: MACT

Service for up to 50 members (ideally in a rural area) by a Mental Health Center (teams approved by DPHHS)

BRAND NEW SERVICE AS OF 7/1 Includes:

- (a) monitoring all of member's health care needs including social determinants of health;
- (b) providing intensive treatment and rehabilitative services to aid the member in recovery and reduce disability;
- (c) identifying, restoring, and maintaining the member's functional level to their best possible functioning level;
- (d) identifying, improving, and sustaining social determinants of health; and
- (e) providing individualized crisis planning and 24-hour, seven days a week face-to-face crisis intervention.



Crisis Continuum of Care in Montana



"anyone, anywhere, and anytime"

SAMHSA's National Guidelines

Core Services:

- ☐ Regional crisis call center
- ☐ Crisis mobile team response
- Crisis receiving and stabilization facilities



Crisis Response in Rural Montana



Community Members: neighbors, business owners, faith-based institutions, etc.









*Everyone can identify behavioral health needs in their community and know where to turn in a crisis

*Neighboring communities collaborate when possible to ensure a continuity of support



Crisis Facilities in Rural Montana

Crisis Stabilization and/or SUD

Facility

- In rural regions, <u>hospitals and emergency rooms</u> often fill this role ensure they are prepared
- Emergency Detentions require a <u>secure</u> room
- <u>Telemedicine</u> can expand options for service location and provider

Jail/ Court

* Not appropriate for behavioral health crises

State Hospital * Last resort for acute behavioral health crises – reserved for those who cannot be stabilized in their community



Questions or Talk about Suicide Prevention?



Crisis Call Centers in Rural Montana

911

- Training options:
 - Mental Health First Aid (MHFA)
 - Crisis Intervention Team (CIT)
 - Question, Persuade, Refer (QPR)
- Cross-sector meetings

National Suicide Prevention Lifeline



Mental Health Center Lines

http://mhombudsman.mt.gov/Home/crisiscontacts

MONTANA MENTAL HEALTH OMBUDSMAN

CRISIS PHONE CONTACTS

NATIONAL SUICIDE PREVENTION LIFELINE: 800-273-8255 (TALK)

Your call will be routed to the crisis center nearest to you, either:

The Help Center - Bozeman

Voices of Hope - Great Falls

EASTERN MONTANA MENTAL HEALTH CENTER

Administrative Offices:

2508 Wilson Miles City, Montana Phone: 406-234-0234

Toll Free Crisis Phone Contact:

Baker, Broadus, Ekalaka, Jordan, Miles City, Terry, 800-597-6606 Glasgow, Malta, Plentywood, Scobey, Wolf Point 800-597-6608



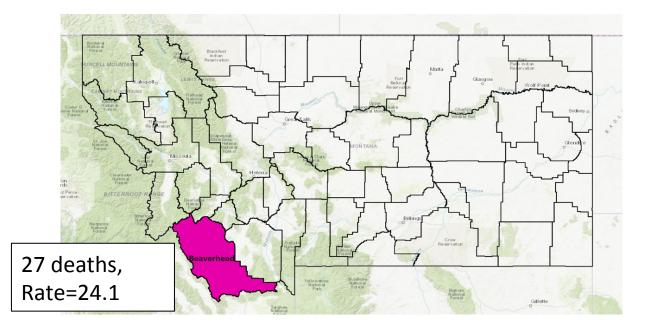
Montana Suicide Prevention Update

Rate, Number, and Karking of Suicide for Each U.S.A. State*, 2018

		_	-			
Ran	k State [Division / Region]	Deaths	Ra	Division [Abbreviation]	Rate	Number
1	New Mexico [M / West]	536	25.6	Mountain [M]	22.0	5,407
2	Wyoming [M / West]	147	25.4	East South Central [ESC]	16.8	3,205
3	Alaska [P / West]	184	25.0	West North Central [WNC]	16.8	3,600
4	Montana [M / West]	265	24.0	South Atlantic [SA]	15.1	9,896
	Idaho [M / West]	417	25.8	West South Central [WSC]	14.9	5,994
6	Core. 10 [M / West]	1.0	22.5	Nation		
7	West Virginia [SA / South]	395	21.9	East North Central [ENC]	14.6	6,841
8	Nevada [M / West]	657	21.7	New England [NE]		
9	Utah [M / West]	665	21.0	Pacific [P]	13.0	6,947
10	New Hampshire [NE / Northeast]	279	20.6	Middle Atlantic [MA]	10.9	4,515
11	Maine [NE / Northeast]	270	20.2	Region [Subdivision Abbreviations]		Number
12	Arizona [M / West]	1,438	20.1	West (M, P)		
12	Missouri [WNC / Midwest]	1,230	20.1	Midwest (WNC, ENC)		
12	Oregon [P / West]	844	20.1	South (ESC, WSC, SA)		
15	Oklahoma [WSC / South]	790	20.0	Nation		
15	Vermont [NE / Northeast]	125	20.0	Northeast (NE, MA)		
17	North Dakota [WNC / Midwest]	147	19.3			
18	Kansas [WNC / Midwest]	556	19.1	Source: Obtained 12 February 2020 from		HS's WONDER
19	South Dakota [WNC / Midwest]	167	18.9	(to appear in <i>Deaths: Final Data for 2018</i> , forthco: http://www.cdc.gov/nchs/products/nvsr.htm	ming)	
20	Arkansas [WSC / South]	554	18.4	[data are by place of residence]		
21	Kentucky [ESC / South]	800	17.9	[Suicide = ICD-10 Codes X60-X84, Y87.0, U03]		
22	Tennessee [ESC / South]	1,161	17.1	Note: All rates are per 100,000 population.		
23	Alabama [ESC / South]	823	16.8	• • • • •		
24	Florida [SA / South]	3,567	16.7	* Including the District of Columbia.		
25	Washington [P / West]	1,252	16.6	Suicida Stata I	Data Page	. 2018

Age-adjusted Suicide Rates by County of Residence, Montana Residents, 2009-2018

PROVIDED BY OFFICE OF
EPIDEMIOLOGY AND SCIENTIFIC
SUPPORT,
MT DPHHS
RATE PER 100,000 ESTIMATED
MIDYEAR POPULATION

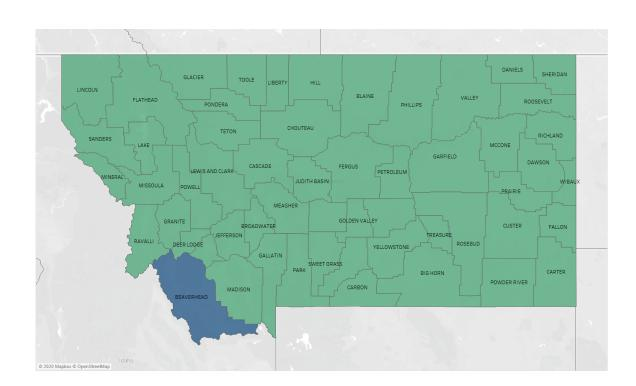








Community Solutions to Substance Use Prevention





Beaverhead County SUD Prevention

Be The Change 406 Coalition (Kim Martinell) is a funded by a federal Drug Free Community grant

 Be the Change 406 is the lead agency for implementing Communities that Care (AMDD led grant)

Block Grant Funding for .5 FTE (Andrea Schurg) through Butte Cares Regional Contractor

- Member of the Be the Change 406 Coalition
- Attends the DUI Task Force meetings
 - Promoting Vision Zero
- Will Co-facilitate the CTC implementation
- RASS trainer



Madison County SUD Prevention

Block Grant Funding for .5 FTE (Al Jones) through Butte Cares Regional Contractor

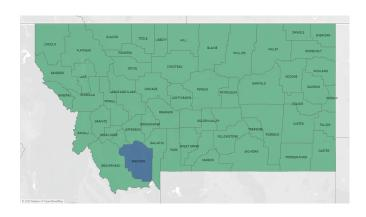
PFS Grant funding for 1.0 FTE (Esther Lince) through Butte Cares Regional Contractor

- Both supporting Communities that Care implementation with Maria
- Both attending LAC meetings
- Both attending DUI Task Force meetings

PFS is working with CONNECT referral system to onboard local agencies throughout the County.

RASS Trained and implementing trainings throughout County.

Implementing evidenced based programming Creating Lasting Family Connections.



Opportunities



SDMI Waiver Expansion and other Proposed Benefit Changes

Re-release of County and Tribal and Mobile Crisis Matching Grants

Suicide prevention RFP

Federal opiate funding

PAX Good Behavior Game



Questions?

Zoe Barnard

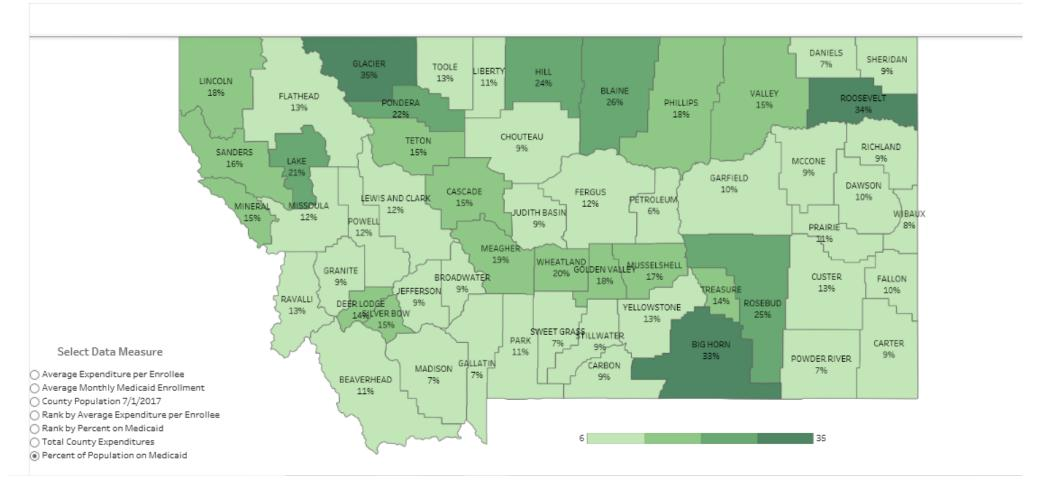
(406) 444-7044

zbarnard@mt.gov











SFY 2017 Medicaid Data Rank by Percent on Medicaid



